# Performance Evaluation of Biogas upgrading by amine scrubbing using activated MDEA APARNA A M<sup>1\*</sup>, Dr. R . BASKARAN<sup>2</sup>

Department of Chemical Engineering, Government Engineering College Kozhikode, India Department of Chemical Engineering, Agni College of Technology, Chennai \*aparnaam@geckkd.ac.in

## Abstract

Biogas upgrading to produce biomethane is emerging as one of the distinguished solutions to the current energy crisis and environmental challenges. Biogas upgraded biomethane is gaining importance as fuel source and can be injected into the natural gas grid. This necessitates the need for energy efficient upgrading technologies. Among the upgrading technologies available, amine scrubbing is considered as a promising method due to low operating pressure, high methane recovery rates and low power consumptions. This paper presents an evaluation of amine scrubbing for biogas upgrading using aqueous solution formulations of piperazine activated methyl diethanolamine (MDEA) in Unisim software. The objective of this study was to coin optimal operating conditions for biomethane production from raw biogas by considering the technical, environmental and economic aspects. The performance of the process was evaluated in terms of mole fraction of methane in biomethane, recovery rate of methane and energy consumption by varying the operating parameters like absorber operating pressure, number of stages of the absorber, flowrate of the solvent and piperazine concentration in aqueous MDEA.

Keywords: Biogas upgrading; Biomethane; amine scrubbing; MDEA; Piperazine.

## 1. Introduction

The energy demand of the world is drastically increasing and is anticipated to increase by threefold in next thirty years. In the context of current energy crisis and rising energy demand the need for technologies to produce and exploit renewable energy is increasing. [1] Biogas and biomethane is one such promising choice of sustainable energy. produced Biogas is by anaerobic decomposition of organic matter like manure, sludge, sewage, agricultural, municipal and industrial waste. [2] Biogas mainly consist of methane, carbon dioxide and several trace gases. The composition of these gases varies based on the organic sources used for producing biogas [1]. Commercial biogas production in world has increased as it can be used as a fuel or energy source for combined heat and power cycle and is expected to be doubled in coming years. Biogas production is estimated to increase from 14.5 GW (2012) to 29.5 GW (2022) [3].

Apart from Methane, all other components present in biogas are considered to be unwanted and treated as impurities. Hence before deploying biogas as a fuel or introducing biogas to grid the these unwanted energy impurities need to be removed as well the calorific value of biogas need to be upgraded [4]. The Lower Calorific Value (LCV) of CH<sub>4</sub> is 50.4 MJ/kg at standard condition [5]. The calorific value of biogas can be increased by increasing the methane content of biogas. Biogas treatment process involves two major steps, first is the removal of unwanted impurities and the second is upgrading of biogas. Upgrading is the process of removal of CO<sub>2</sub> content from biogas and increasing the calorific value of biogas. The product obtained by upgrading is Biomethane and is composed of CH<sub>4</sub> (95-99 %) and  $CO_2$  (1-5%), with no traces of other impurities [3]. The dominant technologies for biogas upgrading by CO<sub>2</sub> removal can be broadly categorized as sorption and separation process. The sorption process mainly involves

physical absorption by water scrubbing, organic solvents, chemical absorption by amine solution, Pressure swing adsorption. Various process employed for biogas upgrading via separation are membrane separation and cryogenic separation process [5]. Most of these methods require removal of impurities especially H<sub>2</sub>S [4].

Another technology that is being investigated is gas hydrate-based upgrading, Clathrate hydrate technology is a feasible and promising alternative for biogas upgrading [6]. Gas hydratesbased system suffers from high energy demand and high greenhouse emissions. Further research and testing are to be done before successful implementation of this technology [7]. Recently, biogas upgrading based on bio electrochemical system (BES), hydrogen mediated exsitu and insitu CH<sub>4</sub> enhancement are also being explored [8]. Use of microbial electrochemical separation cell that upgrades biogas as well as treat waste water were also reported [9]. More exploration in terms of enhancing mass transfer, developing a suitable reactor configuration and microbial dynamics is required [10]. Cryogenic carbon capture is another emerging technology that is offering high CO2 recovery and high purity of both methane.[11]. Drawback of cryogenic technology is high energy consumption more and research focusing on this aspect is being carried out. Also, possibility of combining the crvogenic technology with other technology like adsorption. Absorption, membrane and hydrate system are also beina explored. Amona these combinations membrane technology shows promising results with reduced energy consumption and methane purity [12].

Out of all these technologies, upgrading biogas by scrubbing with amine is the most used method. Selection of solvent is one of the most important steps in amine absorption of CO<sub>2</sub> and solvent selection is finalized by the difference in solubility between methane and CO<sub>2</sub> in that particular solvent. The commonly used amines for CO<sub>2</sub> scrubbing are monoethanolamine (MEA), methyl diethanolamine (MDEA), diethanolamine (DEA), diglycolamine

[14]. A modified absorption scheme using water and diethanolamine (DEA) shows better performance compared to conventional process [15]. Pellegrini et al. studied how the upgrading cost is influenced by biogas from different sources and also compared the performance of water scrubbing and MDEA scrubbing for the same. MDEA scrubbing was found to be more profitable compared to water scrubbing. All the feedstocks studied gave positive profitability and biogas from landfill which had lesser amount of CO<sub>2</sub> showed better performance [16]. The efficiency of different amines and

piperazine

triethanolamine (TEA) [13]. Scrubbing of

biogas with diglycolamine can generate

biomethane with 91% methane and 99%

CO<sub>2</sub> removal from biogas. It is also

reported that by using biomethane from

diglycolamine scrubbing as fuel a 95 %

reduction in emissions can be achieved

(PZ)

and

(DGA),

their aqueous blends in biogas upgrading were also investigated by various researchers. Aqueous MDEA was found to be economical and efficient compared to MDEA/MEA blends. The regeneration energy of MDEA was found to be 0.94 kJ/Nm<sup>3</sup>BM/h compared to blend which MDEA/MEA had а regeneration energy of 1.43 kJ/Nm<sup>3</sup><sub>BM</sub>/h [17] Sepulveda et al. investigated the applicability of MEA (primary amine), DEA (secondary amine) and MDEA (tertiary amine) for upgrading the biogas landfill. generated by The results amines can produce highlight that significant enrichment of biogas. The methane content was found to increase from 57.3% to 90% and MEA was found to produce the largest increase in methane concentration of 90.37 % [18]. A comparative study of performance of AMP and MEA for simulated biogas showed larger absorption capacity for AMP when compared to MEA and the regeneration energy was 80% lesser for AMP when compared to MEA [19]. Study on effectiveness of EDA and piperazine dissolved in ethanol for biogas upgrading reports that the regeneration energy for EDA piperazine mixture was found to be less than MEA solution by 25.6 % and 20.5 % respectively. The CO<sub>2</sub> absorption rate of diamine ethanol solution was

doubled compared to EDA water solution and absorption rate of piperazine ethanol was only slightly enhanced [20].

Though MDEA has very low reaction rate for CO<sub>2</sub> it is known for lesser rate of degradation and corrosion. The reaction rate of piperazine is very high with  $CO_2$ . So, by blending piperazine to MDEA. Blends of MDEA and piperazine is reported to have very high absorption capacity compared to MEA or MDEA [21]. As per the reports of Khan etal MDEA/PZ ratio of 35/15 wt % is considered as the most suitable amine ratio to attain maximum separation at minimum energy consumption. A reboiler duty of 3.235 MJ/kgCO2 was reported for etal MDEA/PZ ratio of 35/15 wt %. They have investigated different also process modifications like cold solvent split, rich vapour compression and combination of both for energy minimization. [22]. The objective of this paper is to evaluate the piperazine performance of MDEA absorption system in terms of mole fraction of methane in biomethane. recovery rate of methane and energy consumption by varying the operating parameters like absorber pressure, flowrate of the solvent, number of stages piperazine in the absorber and concentration in aqueous MDEA. The operating conditions were evaluated considering 95% methane purity and methane recovery over 96%. The absorption process was modelled and simulated in Unisim Design Suite R480.

## 2. Methodology

### 2.1 Biogas Source and Absorbent

Biogas obtained from swine manure is used as feed for the process. The composition of the biogas is given in Table 1 [15]. The absorbents used here is aqueous solution of piperazine activated MDEA.

Table 1. Biogas Composition [15]

Components	Values in	Mole
	fraction	
Methane	0.6	
Carbon Dioxide	0.24	
Hydrogen Sulfide	3000 ppm	
Water	0.056	
Nitrogen	0.02	
Oxygen	0.001	

# 2.2 Process Description and

### Modelling

This study is developed in Unisim simulation software. The process flowsheet of activated MDEA based process is given in Fig 1. It consists of mainly two columns- absorber and stripper, pumps, compressors, heat exchangers and flash vessels. The after single stage biogas stream compression and cooling enters the absorption column from bottom of the absorber. The absorbent solution enters the absorption column at the top. Methane rich product (BIOMETHANE) leaves the absorber column from the top. The CO<sub>2</sub> absorbed solvent (SOLVENT OUT) leaving the absorber at the bottom of the column is then directed to a flash separator for separating the solvent and released gas (RBIOGAS). The rich solvent (SOLVENT F) is then directed to a pump where the pressure is raised. The solvent preheated before entering the is stripping column. This is mainly done to reduce the external energy dependency. In the stripper,  $CO_2$  and other impurities are stripped off from the solvent and the lean solvent (LEAN AMINE) leaving the stripper is redirected to enter the absorption column.

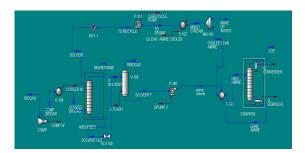


Fig.1. Process Flowsheet for activated MDEA based process developed in UNISIM platform

The thermodynamics property estimation is governed by the DBR amine package available in Unisim Design Suite [21]. A base model was developed to simulate the process of absorption and stripping process using specified set of solution composition and condition. Conditions operating of operation of the base model are summarised in Table 2. More than 100 simulations at different operating conditions where performed to arrive at the base model conditions. Further,

(1)

these parameters were varied to study the effect of various parameter on  $CH_4$ mole fraction in biomethane. Methane recovery (equation 1) and reboiler duty.

Methane Recovery Methane Recovery =  $\frac{B_{CH_4}}{F_{CH_4}} \times 100 \%$ Where

 $\dot{b}_{a\dot{P}_{5}}$  (kmol/hr - flowrate (molar) of methane in biomethane stream  $P_{\dot{a}\dot{P}_{5}}$  (kmol/hr) - flowrate (molar) of methane in biogas stream[15].

Table 2. Operating Conditions for Base model simulation [15]

Stream/ Equipment	Process Parameters
Biogas	Flow rate: 1000 kmol/h
<u> </u>	Temperature: 30°C
	Pressure : 100 kPa
Solvent	Flow rate: 16,000 kmol/h
	MDEA concentration: 35
	wt %
	Piperazine concentration :
	5 wt%
	Pressure: 200 kPa
	Temperature: 35 <sup>0</sup> _C
Absorber	Pressure: 190 kPa
	No. of stages :15
Stripper	Condenser Pressure: 186
	kPa
	Reboiler Pressure: 210
	kPa
	No. of stages :15

### **3.Results and Discussions**

This section illustrates and discusses the results obtained by simulating the model at varied operating condition.

### 3.1 Influence of absorber pressure

The effect of absorber pressure on methane recovery, mole fraction of methane and reboiler duty was studied by varying the absorber pressure from 100 kpa to 200 kpa using 5% piperazine and 35% MDEA solution. The solvent flowrate and biogas flowrate were maintained at 16000 kmole/hr and 1000 kmole/hr respectively. The results of methane mole fraction and reboiler heat duty are illustrated in Fig. 2.

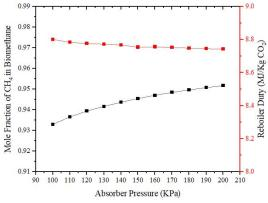


Fig. 2 Influence of Absorber Pressure on mole fraction of  $CH_4$  in biomethane and Reboiler duty

can be noted that the methane lt content of biomethane increased as the pressure of the absorber is increased. This happens as the amount of absorbed CO<sub>2</sub> in the solvent solution increases at higher pressures which makes the mole fraction of methane in biomethane high as per Henry's Law. Effect of absorber pressure on methane recovery and CO<sub>2</sub> removal efficiency is illustrated in Fig 3. The removal efficiency of CO<sub>2</sub> is increases as the pressure is increased hence increasing the methane and content in biomethane. Recovery of methane is not much effected by the increase in pressure. The value decreased from 99.96 % to 99.92. Reboiler duty was also not much effected by increase in pressure.

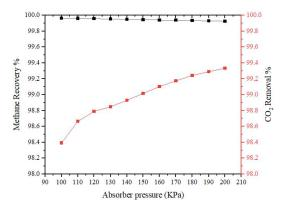


Fig.3. Influence of absorber pressure on Methane recovery and CO<sub>2</sub> removal efficiency

#### 3.2 Influence of solvent circulation rate

The solvent circulation rate was varied from 10,000 kmol/hr to 20,000 kmol/hr to study the influence of solvent circulation rate on mole fraction of methane in biomethane, methane recovery rate and reboiler heat duty. An absorber pressure of 190 kPa was maintained and the solvent concentration was maintained 5% as 35% MDEA solution. piperazine and Biogas flowrate was maintained at 1000 kmol/hr The results obtained is illustrated in Fig 4.

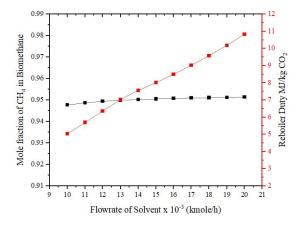


Fig 4. Influence of Solvent flowrate on mole fraction of CH<sub>4</sub> in biomethane and Reboiler duty

There was very slight increase in the mole fraction of methane from 0.947 to 0.951 as the flowrate was varied from 20,000 kmol/hr. 10,000 kmol/hr to Whereas the reboiler duty increased drastically from 5 MJ/ kg CO<sub>2</sub> to 10.82 MJ/ kg CO<sub>2</sub>. As the flowrate increases the CO<sub>2</sub> absorption increases as can be seen from Fig 5. And hence the methane content in the biomethane is increasing. Due to the increase in circulation rate of solvent, quantity of solvent to be handled by the stripper is increasing which increases the regeneration energy requirement and thus the reboiler duty is increased. There is not much variation in methane recovery %. It decreased from 99.95 to 99.90 %, this can be attributed to the fact that as the solvent quantity is increased there is chance that some methane is getting dissolved in the solvent.

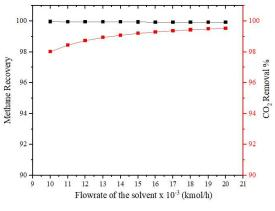


Fig 5. Influence of solvent flowrate on Methane recovery and  $\text{CO}_2$  removal efficiency

3.3 Influence of piperazine concentration

The piperazine concentration was varied from 1% to 7%, maintaining the amine and water weight % of the solvent at 40 % and 60 % respectively. The absorber was maintained at a pressure of 190 kPa, solvent and biogas flowrate at 16,000 kmol/hr and 1000 kmol/hr respectively. The influence of methane content in biomethane and reboiler duty is illustrated in Fig 6. The mole fraction of methane in biomethane increased from 0.932 to 0.952 when the piperazine concentration was varied from 0.01 to 0.07. This is because piperazine has very absorption for hiah CO<sub>2</sub> and on increasing the concentration of piperazine the CO<sub>2</sub> absorption increases (Fig 7) and hence the methane content in biomethane. From 0.01 to 0.05 there is a drastic increase in methane mole fraction from 0.92 to 0.95 after that the increase is not much pronounced.

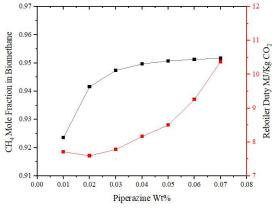


Fig .6. Influence of piperazine concentration on mole fraction of  $CH_4$  in biomethane and Reboiler duty

The reboiler duty increases from 7.71 MJ/kg  $CO_2$  to 10.37 MJ/kg  $CO_2$ . Pure

MDEA requires less heat for regeneration, when piperazine is added more  $CO_2$  is absorbed (Fig 8) and more heat is required to regenerate the solvent. Piperazine concentration has almost no effect on methane recovery. It remains constant at 99.93 % throughout and  $CO_2$ removal increases drastically from 87.74 % to 99.67 % as piperazine has very high absorption rates for  $CO_2$ .

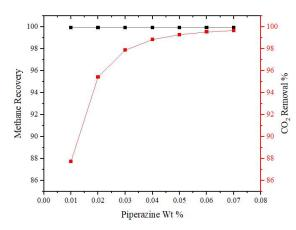


Fig 7. Influence of piperazine concentration on Methane recovery and  $CO_2$  removal efficiency

### 3.4 Influence of number of stages in

#### absorber

To study the influence of increase in number of stages in the absorber on methane content of biomethane. methane recovery and reboiler duty. The number of stages in absorber was varied from 7 to 15. The absorber was maintained at a pressure of 190 kPa, flowrate of the solvent was maintained at 16,000 kmol/hr and the solvent concentration was kept at 5% piperazine and 35% MDEA solution. The results obtained at illustrated in Fig 8.

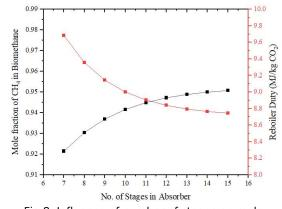


Fig 8. Influence of number of stages on mole fraction of CH<sub>4</sub> in biomethane and Reboiler duty

The mole fraction of methane in biomethane increases from 0.92 to 0.95 and the reboiler heat duty decreased from 9.68 MJ/kg  $CO_2$  to 8.74 MJ/kg  $CO_2$  as the number of stages increases. On increasing stages in absorber the  $CO_2$  absorption increased from 86.93 % to 99.28 % (Fig 9) and hence the mole fraction of methane in biomethane also increases. The recovery of methane remains constant at 99.93% when the number of stages is varied as there is no methane loss with increase in number of stages.

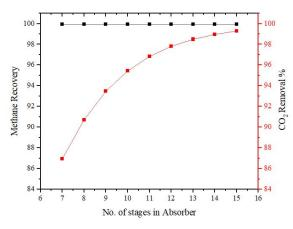


Fig 9. Influence of No. of stages of the absorber on Methane recovery and  $CO_2$  removal efficiency

### 4. Conclusion

Amine based sorption process is an effective technology to upgrade biogas to biomethane by removal of  $CO_2$  and enhancing the methane content. One of the key challenges encountered in amine-based sorption process is the selection of suitable amine solvent and reducing the energy consumption. In the present study the use of activated MDEA in upgrading the biogas to biomethane is investigated.

Addition of piperazine increases the absorption efficiency from 87.74 % to 99.67 %. When piperazine is added the becomes reaction mass transfer controlled rather than reaction dominated process. The piperazine concentration of 5 wt% was found to be ideal to achieve the methane mole fraction of 0.95, increasing wt % of piperazine beyond 5 % did not produce pronounced results. Hence, any piperazine concentration of 5% was chosen as the optimal. Increasing the pressure of the absorber increased the mole fraction of methane in biomethane from 0.93 to 0.95. The reboiler duty was

found to increased drastically from 5 MJ/ kg  $CO_2$  to 10.82 MJ/ kg  $CO_2$  when the flowrate was increased. The reboiler heat duty decreased from 9.68 MJ/kg CO<sub>2</sub> to 8.74 MJ/kg CO<sub>2</sub> and CO<sub>2</sub> absorption increased from 86.93 % to 99.28 % as the number of stages is varied. It can be concluded that piperazine activated MDEA is promising solvent for biogas upgrading. Further optimisation is to be obtain the performed to optimised operating conditions to achieve maximum enrichment at minimum energy consumption.

## References

- Adnan, A. I.; Ong, M. Y.; Nomanbhay, S.; WChew, K.; Show, P. L.Technologies for Biogas Upgrading to Biomethane: A Review, Bioengineering. 2019, 6, 92 1-23.
- (2) Gamba,S.;Pellegrini,L.A; Lange,S.
   Energy Analysis of Different Municipal Sewage Sludge-Derived Biogas Upgrading Techniques, Chemical Engineering Transactions ,2014, 37 ,829-834.
- (3) Kvist, T.; Aryal,N. Methane loss from commercially operating biogas plant, Waste Management. 2019, 87, 295-300.
- (4) Angelidakia, I.; Treua,
  L.;Tsapekosa, P.; Luoc, G.;
  Campanarob,S.; Wenzeld, H.;
  Kougiasa, P. G. Biogas upgrading and utilization: Current status and perspectives, Biotechnology Advances. 2018, 9734-9750.
- (5) Struk, M.; Kushkevych, I.; Vítezova, M.: Biogas upgrading methods: recent advancements and emerging technologies, Reviews in Environmental Science and Bio/Technology 2022, 19, 651-671.
- (6) Castellani, B.; Morini, E.; Bonamente, E.; Rossi, F. Experimental investigation and energy considerations on hydrate based biogas upgrading with CO<sub>2</sub> valorization, Biomass and Bioenergy,2017, 105,364-372.

- (7) Moghaddam, E. A.; Larsolle, A.; Tidaker ,P.; Nordberg, A. Gas Hydrates as a Means for Biogas and Biomethane Distribution, Frontiers in Energy Research. 2021, 9,1-11.
- (8) Aryal, N.; Zhang, Y.; Bajracharya, S.; Pant, D.; Chen, X. Microbial electrochemical approaches of carbon dioxide utilization for biogas upgrading, Chemosphere,2021, 132843,1-15
- (9) Kokkoli, A.; Zhang, Y.; Angelidaki,
   I. Microbial electrochemical separation of CO<sub>2</sub> for biogas upgrading, Bioresource Technology. 2017, S0960-8524,1-29.
- (10) Aryal, N.; Kvist, T.; Ammam, F.; Pant, D.; Ottosen, L. An overview of microbial biogas enrichment, Bioresource Technology.2018, 264, 359-369.
- Palma, C F.; Cann, D.;
   Udemu, C. Review of Cryogenic Carbon Capture Innovations and Their Potential Applications, Journal of Carbon research.2021, 7,58, 1-28.
- Moreno, F.M.B.L.; Gallego,
   M.; Vega, F.; Navarrete, B.
   Chapter 7 Cryogenic techniques:
   an innovative approach for biogas
   upgrading, Emerging
   Technologies and Biological
   Systems for Biogas Upgrading.
   2021 159-186.
- (13) Abdeen, F. R. H.; Mel, M.; Jami, M.S.; Ihsan, S.I.; Ismail, A. F. A review of chemical absorption of carbon dioxide for biogas upgrading, Chinese Journal of Chemical Engineering. 2016, 24, 6, 693-702.
- (14) Cavaignac, R. S.; Ferreira, N.L.; Guardani, R. Technoeconomic and environmental process evaluation of biogas upgrading via amine scrubbing, Renewable Energy, 2021, 171, 868-880.
- (15) Worawimut,C.;Vivanpatara kij,S.;Watanapa,A; Wiyarat.; Assabumrungrat,S; Performance

evaluation of biogas upgrading systems from swine farm to biomethane production for renewable hydrogen source, International Journal of Hydrogen Energy.2019, 44,23135 – 23148.

- Pellegrinia, L. A.; De Guido, G.; Consonni,S.; Bortoluzzi,G.; Gatti, M. From Biogas to Biomethane: How the Biogas Source Influences the Purification Costs , Chemical Engineering Transactions. 2015, 43, 409-414.
- (17) Capraa, F.; Fettarappa, F.; Maglia,F.; MGatti, Martelli, E. Biogas upgrading by amine scrubbing: solvent comparison between MDEA and MDEA/MEA blend, Energy Procedia. 2018,148,970-977.
- (18) Sepúlveda ,G .;Jaimes, L.E.; Pacheco,L.; Díaz,C A. Simulation of a biogas cleaning process using different amines, Revista Facultad de Ingeniería (Rev. Fac. Ing.).2018, 27, 47,51-60.
- (19) Park, Y.C.; Lee, J S.; Moon, J.H.; Min, B. M.; Shim,D.M.; Sung,H.J. Performance comparison of aqueous MEA and AMP solutions for biogas upgrading, Korean J. Chem. Eng. 2017,34,3, 921-927.
- (20) Tao,M.; Gao,J.; Zhang,P.; Zhang,W.; Liu,Q.; He,Y.; Shi,Y. Biogas upgrading by capturing CO<sub>2</sub> into nonaqueous phasechanging diamine solutions, Energy & Fuels, 2017,31,6 ,6298-6304.
- (21) Ibrahim, A. Y.; Ashour ,F.H.; Ghallab ,A.O.; Ali ,M. Effects of piperazine on carbon dioxide removal from natural gas using aqueous methyl diethanol amine, Journal of Natural Gas Science and Engineering.2014, 21,894-899.
- (22) Khan, B.A.; Ullah, A.;
   Saleem,M.W.; Khan, A. N.; Faiq, M.;Haris, M. Energy Minimization in Piperazine Promoted MDEA-Based CO<sub>2</sub> Capture Process,

Sustainability.2021, 12, 20 ,8524, 1-13.